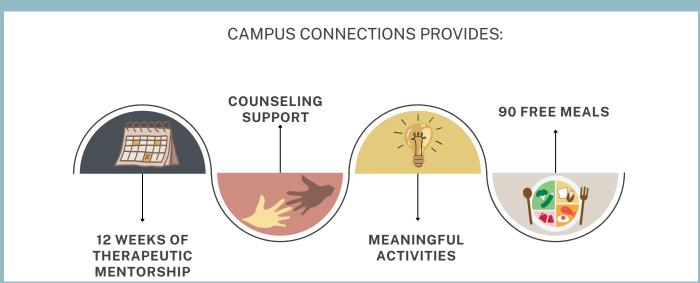
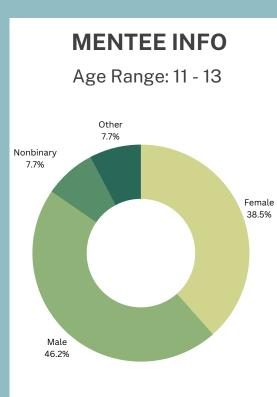
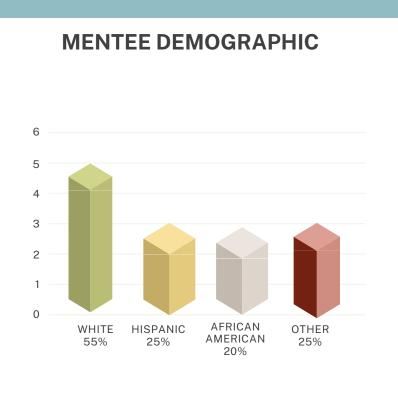
CAMPUS




SPRING 2023 OUTCOMES







MENTOR DEMOGRAPHIC Hispanic/Latino **Black/African American** White 74% 62% 10% **Native** 9% Hawaiian/ 5% Other **Pacific** Islander **MENTOR INFO** Male - 4 Female - 16 Nonbinary - 1



Mentor Led Social Justice Digital Wellness

Activities

STUDENTS QUALIFIED FOR FREE/REDUCED LUNCH 40%